# R-Series Indoor-Outdoor





### **Redefine Your Home Experience**

Enjoy the expanded sense of space and the comfort of a unique modern fireplace. Twice the amount of fire and relaxation, both indoors and outdoors.

# **Indoor-Outdoor Design**

Break away from traditional and elevate your home's design with a unique fireplace experience. Add incredible ambience and a feeling of expansiveness - a complete fusion of indoor and outdoor living.


# **Burner Technology**

A flame viewing experience unlike any other. The long elegant flame creates a relaxing atmosphere. Your desired glass media can completely cover the bed of the firebox, enhancing the ambience whether or not the fireplace is in use.

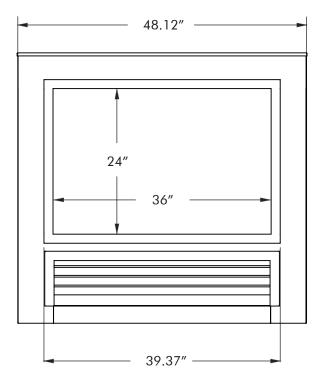
#### **Downdraft Power Vent**

Complete architectural design freedom. The absence of a vent run facilitates uninterrupted views with windows around the fireplace. The small footprint means you can install the fireplace anywhere around the exterior of your home.

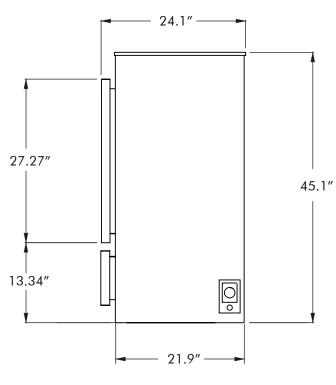




# **Unit Dimensions**



Front View From Outside



Side View



#### **Features**

- 50,000 BTU NG/LP
- Indoor-outdoor dedicated
- Concealed ribbon burner with firestones
- Choice of natural gas or liquid propane
- Frameless firebox design for inside glass

- Sealing frame for outside glass
- Built in downdraft Power Vent system that requires no venting
- Built in Power Vent control box
- HSI ignition

